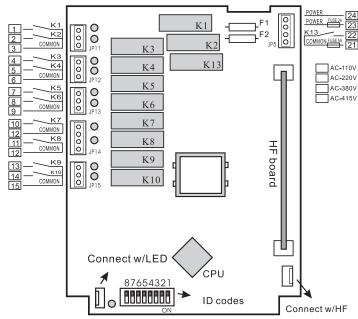
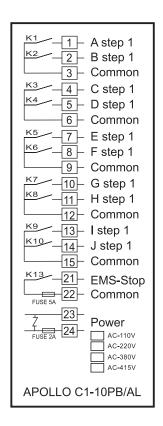



APOLLO C1-10PB/AL installation wiring diagram


F1 2A Power Fuse F2 5A Main Fuse K13 Main (stop) K1 1ST step in A K2 1ST step in B K3 1ST step in C K4 1ST step in D K5 1ST step in E K6 1ST step in F K7 1ST step in G K8 1ST step in H K9 1ST step in I K10 1ST step in J



Decoder & Relay Board







Button-legend (custom-made on demand)