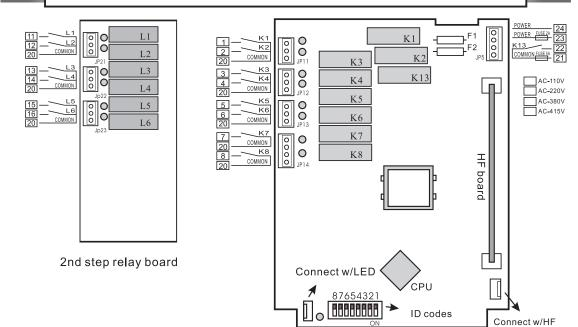


APOLLO C2-8PB/AB installation wiring diagram



F1 2A Power Fuse F2 5A Main Fuse K13 Main (stop)

K13 Main (Stop)
K1 1ST step in A

K2 1ST step in B

K3 1st step in C K4 1st step in D

K5 1st step in E

K6 1st step in F

K7 1ST step in G

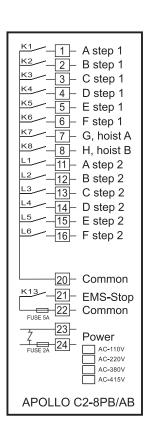
K8 1^{ST} step in H L1 2^{ND} step in A

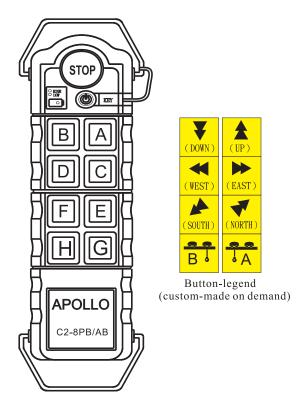
L2 2^{ND} step in B L3 2^{ND} step in C

L4 2ND step in D

L5 2ND step in E

L6 2ND step in F





Decoder & Relay Board